



## Slide#: 1810371

Single Flume
 Turn: 360 °
 Triangle Deck

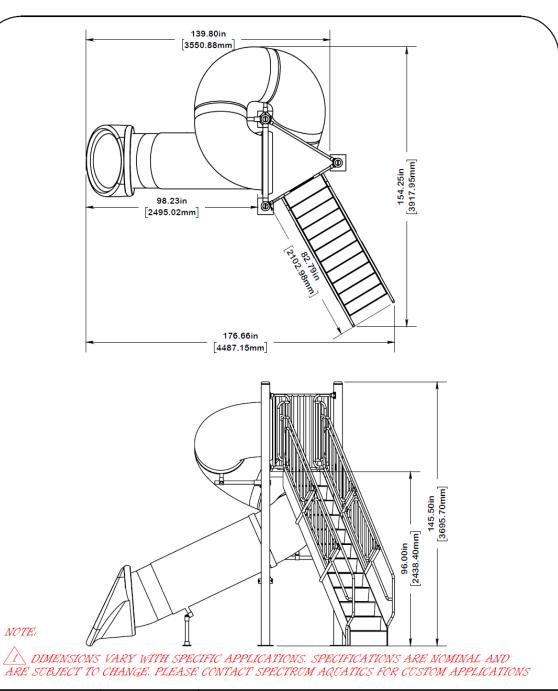




The Palm Topper accessories depicted in this photo are available to you for an additional purchase. Please see your Spectrum Aquatics expert for more details. 800.791.8056 info@spectrumproducts.com




EN	GINE	ERI	NG	DAT.	'A		
PRODUCT:	SINGLE FLUME-360-TRI DECK						
MODEL, #:	1810371	CATALOG #:	1810371	REVISION:	Α		
MATERIAL:	CARBON STEEL						
FINISH #:	POWDER CO	DAT					









(72")

Fq

## Slide#: 1810373

Double Flume
Turn: 360°/ 360°
Half Hex Deck

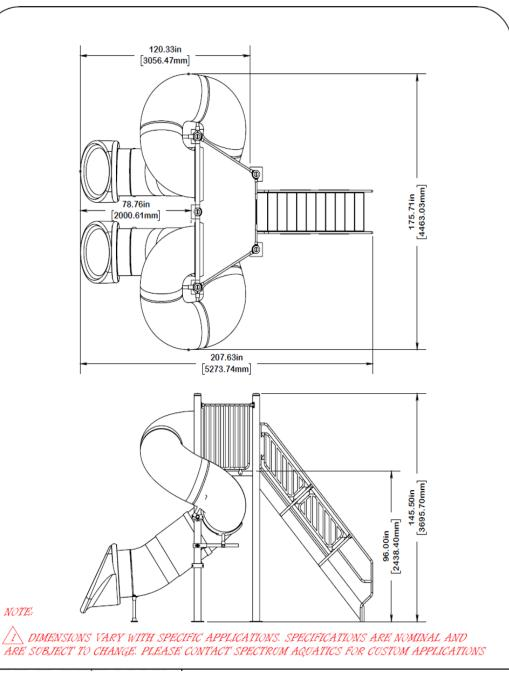






ËŇ	GINE	ERI	NG	DAT.	Ά
PRODUCT:	DBL FLM-360	D/360-HEX	DECK		
MODEL #:	1810373	CATALOG #:	1810373	REVISION:	Α

MATERIAL: CARBON STEEL
FINISH #: POWDER COAT



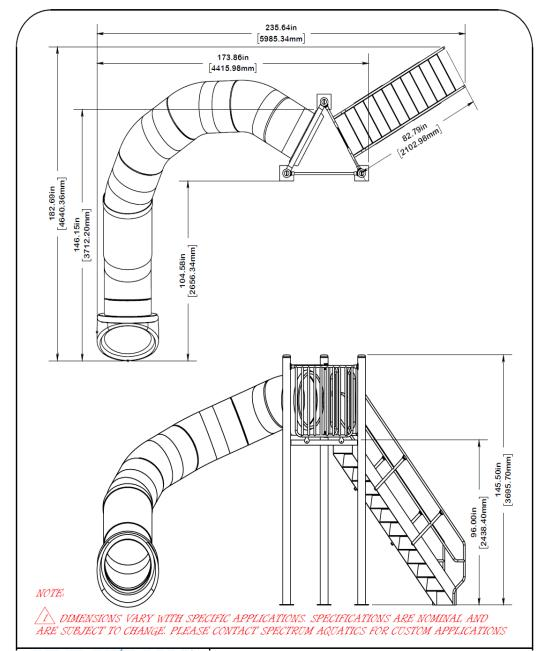








ENGINEERING DATA							
PRODUCT:	SINGLE FLUME-90-TRI DECK						
MODEL #:	1810547	CATALOG #:	1810547	REVISION:	Α		
MATERIAL:	CARBON STEEL						
FINISH #:	POWDER CO	DAT					



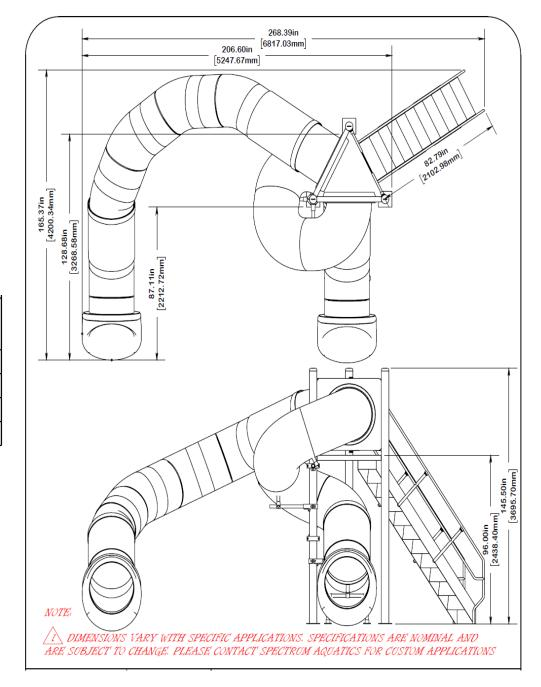








EN	GINI	EERI	NG I	DAT.	Ά		
PRODUCT:	DBL FLUME	DBL FLUME-360/90-TRI DECK					
MODEL #:	1810548	CATALOG #:	1810548	REVISION:	Α		
MATERIAL:	CARBON S	TEEL					
FINISH #:	POWDER C	OAT					









Slide#: 1810549

Double Flume
Turn: 360°/90°
Half Hex Deck

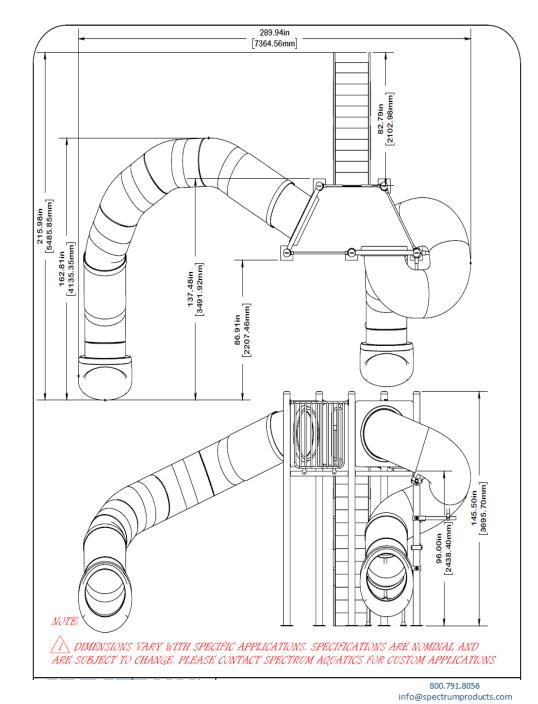


(72")






ENGINEERING DATA							
PRODUCT:	DBL FLM-360/90-HEX DECK						
MODEL #:	1810549	CATALOG #:	1810549	REVISION:	Α		
MATERIAL:	CARBON STEEL						
FINISH #:	POWDER C	ΟΑΤ					









Slide#: 1810555

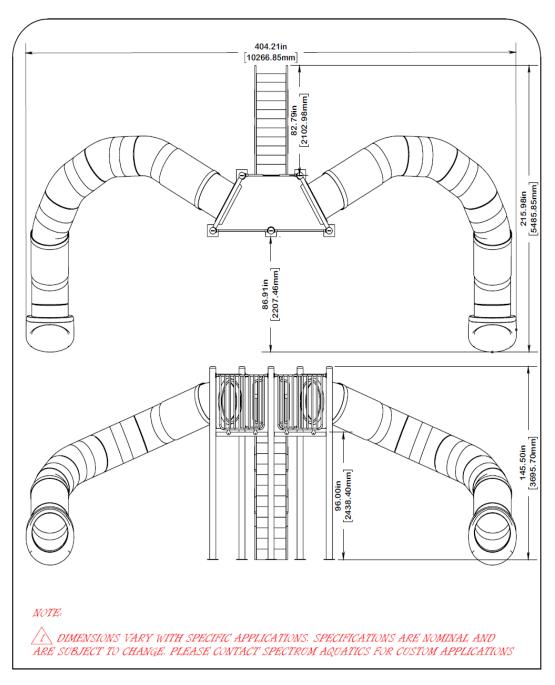
Double Flume
Turn: 90°/90°
Half Hex Deck






ENGINEERING DATA							
PRODUCT:	DBL FLM-90/90-HEX DECK						
MODEL, #:	1810555	CATALOG #:	1810555		REVISION:	Α	
MATERIAL:	CARBON STEEL						
FINISH #:	POWDER CO	DAT					

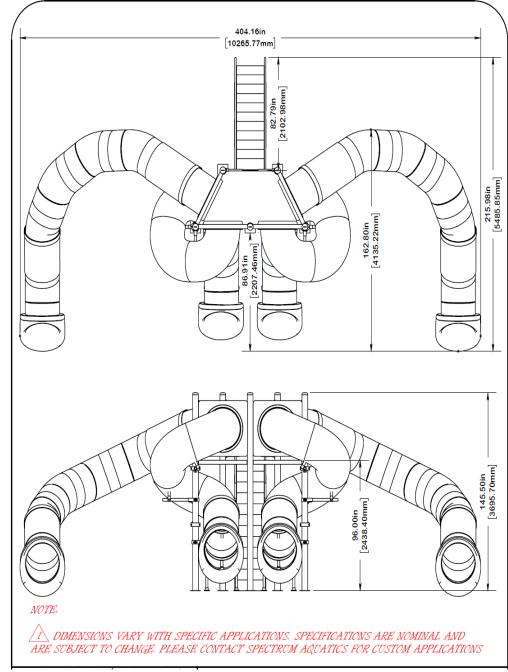








ENGINEERING DATA						
PRODUCT:	QUAD FLUME-360/90-HEX DECK					
MODEL #:	1810552	CATALOG #:	1810552	REVISION:	Α	
MATERIAL:	L. CARBON STEEL					
FINISH #:	POWDER COAT					











ENGINEERING DATA

CATALOG #: 1810556

Α

REVISION:

QUAD FLUME-SUPREME-HEX DECK

562.31in [14282.77mm]	-
estimate of the second se	229.68in [5833.87mm] 231.45in [5878.91mm]
NOTE:	



PRODUCT

MODEL #:

MATERIAL FINISH #: 1810556

CARBON STEEL

POWDER COAT







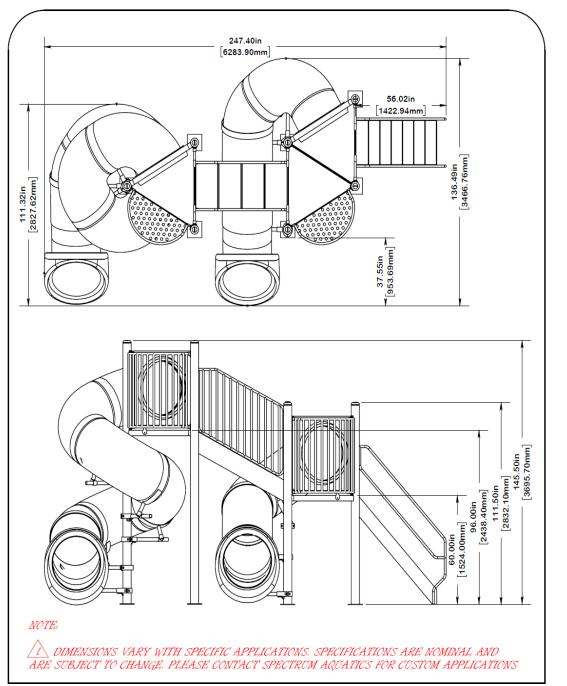


The Palm Topper accessories depicted in this photo are available to you for an additional purchase. Please see your Spectrum Aquatics expert for more details.



T/2	TATATA	110	TITA	014	1 4
EA	GINE	ERI	NG	DAT.	A
PRODUCT	DBL FLUME-	180/540-D	L TRI DLX		
MODEL, #1	1810557	CATALOG #:	1810557	REVISION:	Α
MATERIAL	CARBON ST	EEL		•	
FINISH #:	POWDER CO	DAT			







## **Color Options**

